

The Blackwell Trading Diary

Information & Instruction Manual

Blackwell Global Investments (UK) Limited is a limited liability company registered in England and Wales with its registered office at 107 Cheapside, London, EC2V 6DN, United Kingdom. Company Number 09241171. Blackwell Global Investments (UK) Limited is authorised and regulated by the Financial Conduct Authority. Financial Services Register Number 687576. VAT Reg. No. GB 230372151. Blackwell Global Investments (Cyprus) Limited is a limited liability company registered in Cyprus with its registered office at HH Building, Level 2, 10-12 Emmanuel Rhoides Street, Ayia Zoni District, 3031, Limassol, Cyprus. Company Number HE280678. Blackwell Global Investments (Cyprus) Limited is authorized and regulated by Cyprus Securities and Exchange Commission (CySEC licence No. 159/11).

Risk Disclaimer



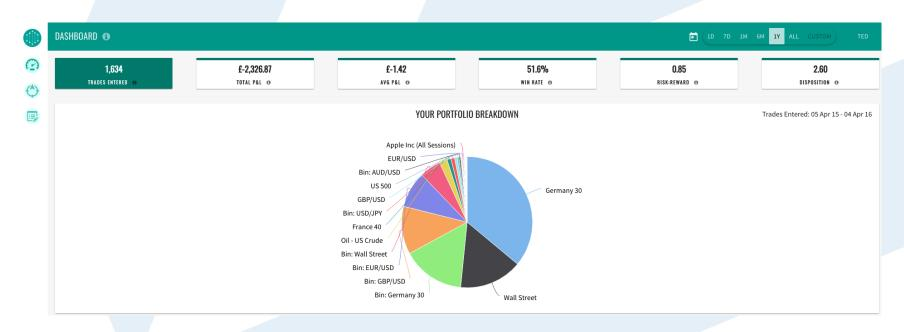
Risk warning: Forex and CFDs are leveraged products and involve a high level of risk and can result in the loss of all your invested capital. Therefore, Forex and CFDs may not be suitable for all investors. You should not risk more than you are prepared to lose. Before deciding to trade, please ensure you understand the risks involved and take into account your level of experience. Seek independent advice if necessary.

The images included are for illustration purposes only and, along with the presentation, were prepared for demonstration purposes only. No graphic, diagram or illustration should be interpreted as investment advice or recommendation for the purchase or sale of any investment product. The Blackwell Trading Diary is powered by Chasing Returns.

Disclaimer: This information is not considered as investment advice or investment recommendation for a purchase or sale of any foreign currency, CFD, precious metals or any other products offered by Blackwell Global. The information and opinions presented do not take into account any particular individual's investment objectives, financial situation, or needs, and hence does not constitute as an advice or a recommendation with respect to any investment product. All investors should seek advice from certified financial advisors based on their unique situation before making any investment decisions and should tailor the trade size and leverage of their trading to their personal risk appetite. Blackwell Global and all of its subsidiaries and affiliates endeavour to ensure that the information provided in this communication is complete and correct but make no representation as to the actuality, accuracy or completeness of the information. Information, data and opinions may change without notice and Blackwell Global is not obliged to update on the changes. The opinions and views expressed in the report are solely those of the authors and analysts and do not necessarily represent that of Blackwell Global or its management, shareholders, branches and affiliates. Any projections or views of the market provided by Blackwell Global may not prove to be accurate. Past performance is not necessarily an indicative of future performance. Blackwell Global will not accept liability for any loss arising from ant information herein contained. Blackwell Global does not render investment, legal, accounting, tax, or other professional advice. If investment, legal, tax, or other expert assistance is required, the services of a competent professional should be sought. This material is prepared for the use of Blackwell Global clients. The communication must not be reproduced or further distributed without the permission of Blackwell Global.

Trading Diary Snapshot





Immediate Analysis

Get up to date analysis on your most recent trades, so you can see at a glance how you're performing.

Timing Edge

From your best time to your worst month, looking at your trading by time will unlock new edge.

Core Metrics

Do you win more than you lose? What's your average P&L? Get to know your basic performance metrics.

Psychological Edge

Dive in to your habits. From winning streaks to time between trades, make the most of your strengths.

Strategy Edge

Do you excel at trading a certain product? Are you more profitable trading Short? Assess your strategy

Education Suite

Information, tips, articles and videos will help you get the very most out of the platform.

Diary Features



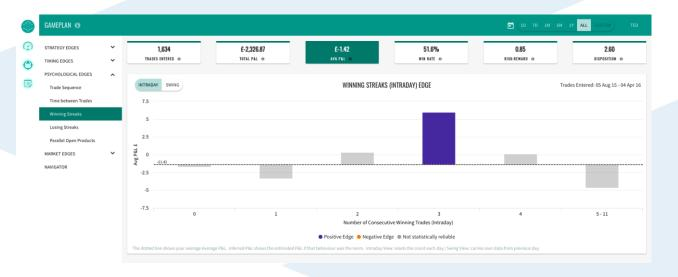


PROFITABILITY PSYCHOLOGY

 Analyse your complete trading statement real time.

INTRA DAY ANALYSIS

 Understanding your intraday / swing trades and winning streaks based on dates.



Diary Features



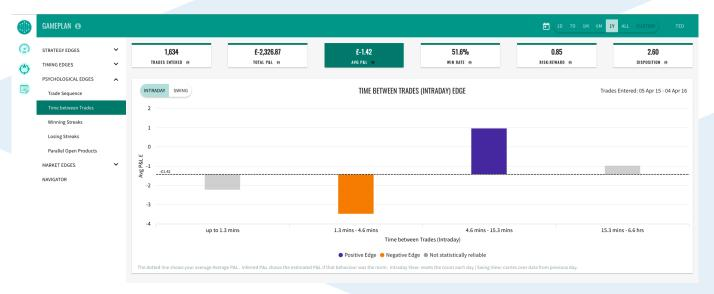


TIME BETWEEN TRADES

 Analysing time between trades and finding your edge

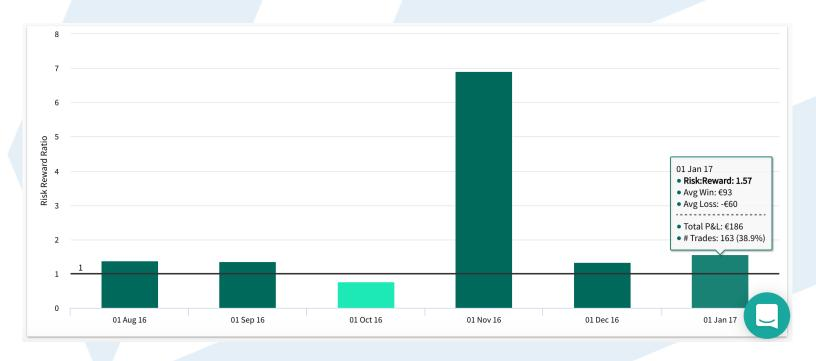
WINNING STREAKS

 Minutes and hours between entries and how many wins before losses.



Dashboard Metrics





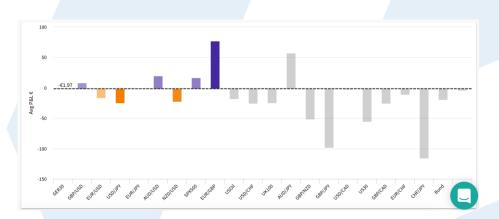
The Dashboard shows your historical performance. Here, you can review and compare your six core metrics, including the volume of trades, total P&L, average P&L, batting average, risk:reward and disposition ratio between different periods.

Simply click on a metric to bring up a corresponding chart. If you would like more information on a particular metric, please click on the 'i' icon next to it.

The above example highlights the risk reward ratio dashboard metric

Strategy Edge



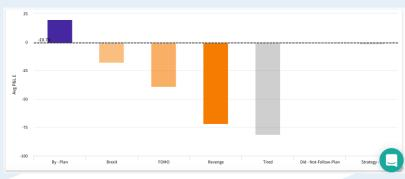


It is quite usual for traders to have different performance in different products.

Use the platform to discover the most profitable products for you.

Define your own habits and use the platform to discover the most profitable trading settings for you.





Trade duration splits your data in 4 groups based on how long you spend in the trades.

Psychological Edge





The losing streaks habit helps you to monitor and control your emotions when you are having a run of losers.

Here is a trader whose trading results generally degrade after the first several losers, but he appears to regain his resilience when the losing streak reaches 5 trades.

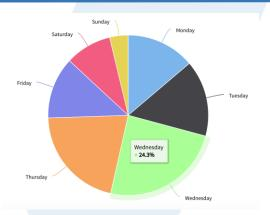
This habit is measuring your trading behaviour based on the number of trades already executed in a single day. The first bar represents the first trades of the day. The remaining trades are divided into 4 equal sized groups showing the sequence of the trades over the course of a day.

This day trader underperforms on his first trade of the day and is at his most successful after he's made 30 trades.



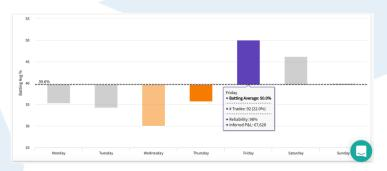
Gameplan Metrics

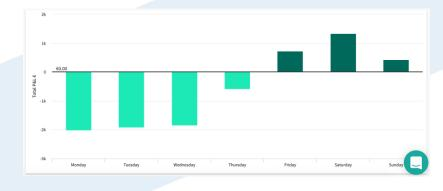




You can use the trades tab to review the relative volume of your trades between different categories. Mouse over a particular slice to see the exact percentage of trades belonging to it.

Total P&L (profit and loss) looks at your profit and loss for all closed trades within the selected date range. Depending on your broker, this may be gross or net P&L. A P&L above zero indicates a profitable trading setting and a P&L below zero indicates a loss-making setting. The Gameplan shows how your total P&L depends on your strategies, timing and psychological habits. Here we see a trader with a negative total P&L from Monday to Thursday and a positive total P&L from Friday to Sunday.





The Batting average tells you the percentage of your trades that are winners. A winner is defined as a trade with a positive P&L. If the P&L is zero, this is classified as a scratch trade, and is not counted.

For example if you do 10 trades, 3 losers, 3 break-even and 4 winners, then your batting average is 40%.

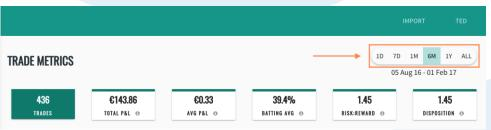
Trade Journal



RADE J	IOURNAL €	•					1D 7D 1M	6M 1Y ALL
	142 DES 19	€-1,754.53 TOTAL P&L •	€-3 avg pa		37.8% BATTING AVG ©	1. RISK:REW	40	1.46 DISPOSITION ®
Filter by								
fol	llowed plan	× +Tag						
101	llowed plan	Flag					SAVE	CANCEL
	Tags	Entry Date	Product	L/S	Size	Entry Price	Exit Date 🗸	Exit Price
~		01 Feb 17 15:26:00	GBP/USD	S	35000	1.42121	01 Feb 17 15:56:00	1.41929
	revenge	01 Feb 17 13:34:00	GBP/USD	L	60000	1.427785	01 Feb 17 15:18:00	1.42875
	excited	01 Feb 17 07:17:00	GBP/USD	L	80000	1.41467	01 Feb 17 07:26:00	1.4152
		30 Jan 17					30 Jan 17	

Trade Journal shows all the closed trades that you have imported to Chasing Returns. You can sort your trades based on any field, including price, size, P&L and dates, among other attributes. You can also filter your trade journal based on specific products. Finally, you can tag your trades to track personal habits.

If you want to analyse or tag your trades during a specific period, simply set the date range of your choice.





1

DOWNLOAD THE MT4 EA



- The file ChasingReturnsEA[version#].exe will download
- Make sure your MetaTrader 4 Platform. is closed
- It's common to receive a security warning; PCs may not recognise Chasing Returns because we don't generate many downloads







2

FOLLOW THE INSTALLATION WIZARD



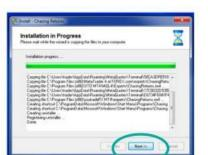
Welcome Screen



Accept license agreement



File Locations



Progress



COMPLETE!



3 UPDATE MT4

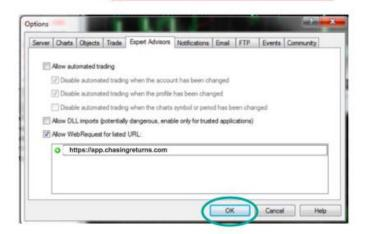
Open your MetaTrader 4 Platform



Go to TOOLS > OPTIONS > EXPERT ADVISORS

Select 'Allow Web Request for listed URL' Double-click on the form

Enter the text: https://app.chasingreturns.com



Note the new URL.

If you previously connected your MT4 account, there will be an old URL pointing to http://www.chasingreturns.com
This old URL no longer works. Replace with https://app.chasingreturns.com



2

SELECT ALL TRADING DATA

In the panel at the base of the screen, select the tab 'Account History'

Click into the data, then right-click and select 'All History'



3

LINK YOUR CHASING RETURNS ACCOUNT

In the top menu, go to: VIEW > NAVIGATOR > EXPERT ADVISORS

Double click on 'ChasingReturns'



Fill in your Chasing Returns credentials

Click 'OK' (ignore the Load and Save buttons)



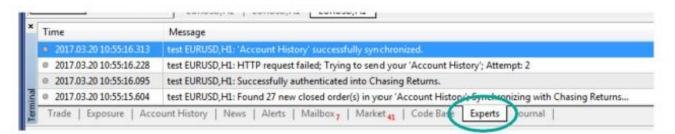




CONFIRM CONNECTION

At the base of the screen, click the 'Experts' tab.

If you see a recent message 'Account history successfully synchronized' - then you're up and running.



Risk Disclaimer



Risk warning: Forex and CFDs are leveraged products and involve a high level of risk and can result in the loss of all your invested capital. Therefore, Forex and CFDs may not be suitable for all investors. You should not risk more than you are prepared to lose. Before deciding to trade, please ensure you understand the risks involved and take into account your level of experience. Seek independent advice if necessary.

The images included are for illustration purposes only and, along with the presentation, were prepared for demonstration purposes only. No graphic, diagram or illustration should be interpreted as investment advice or recommendation for the purchase or sale of any investment product. The Blackwell Trading Diary is powered by Chasing Returns.

Disclaimer: This information is not considered as investment advice or investment recommendation for a purchase or sale of any foreign currency, CFD, precious metals or any other products offered by Blackwell Global. The information and opinions presented do not take into account any particular individual's investment objectives, financial situation, or needs, and hence does not constitute as an advice or a recommendation with respect to any investment product. All investors should seek advice from certified financial advisors based on their unique situation before making any investment decisions and should tailor the trade size and leverage of their trading to their personal risk appetite. Blackwell Global and all of its subsidiaries and affiliates endeavour to ensure that the information provided in this communication is complete and correct but make no representation as to the actuality, accuracy or completeness of the information. Information, data and opinions may change without notice and Blackwell Global is not obliged to update on the changes. The opinions and views expressed in the report are solely those of the authors and analysts and do not necessarily represent that of Blackwell Global or its management, shareholders, branches and affiliates. Any projections or views of the market provided by Blackwell Global may not prove to be accurate. Past performance is not necessarily an indicative of future performance. Blackwell Global will not accept liability for any loss arising from ant information herein contained. Blackwell Global does not render investment, legal, accounting, tax, or other professional advice. If investment, legal, tax, or other expert assistance is required, the services of a competent professional should be sought. This material is prepared for the use of Blackwell Global clients. The communication must not be reproduced or further distributed without the permission of Blackwell Global.